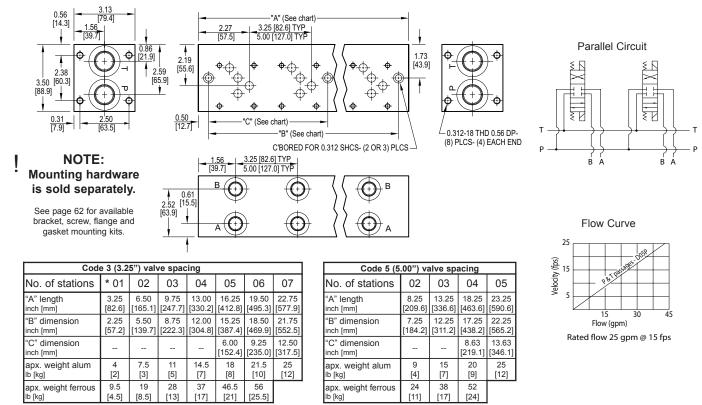


## **D05 FlexMount Parallel Circuit Manifold**

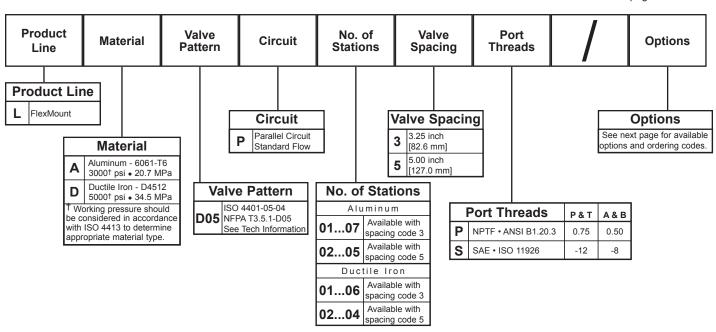


<sup>\* &</sup>quot;A" length of 01 station with relief cavity is 4.50 [114.3]. "B" dimension is 3.50 [88.9].

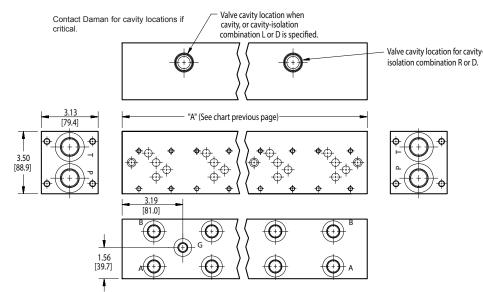
Specifications, descriptions, and dimensional data are subject to correction or change without notice or incurring obligation. Download latest catalog page revisions at www.daman.com.

# **Ordering Information**

For <u>coating options</u> see pages 245-246.



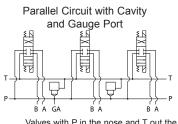
# **Options - D05 FlexMount Parallel Manifold**

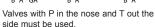


Daman isolation options allow a manifold to have two independent pressure and/or tank ports. Isolations are drilled rather than plugged to ensure a leakproof and failproof isolation.

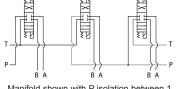
Ordering code letter:	* Isolation is between stations:	Available # of stations:		
3.25 [82.6] spacing				
Α	01 & 02	02-07		
В	02 & 03	03-07		
С	03 & 04	04-07		
D	04 & 05	05-07 06-07		
E	05 & 06			
F	06 & 07	07		
5.00 [127.0] spacing				
Α	01 & 02	02-05		
В	02 & 03	03-05		
С	03 & 04	04-05		
D	04 & 05	05		

<sup>\*</sup> Stations are numbered left to right.



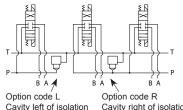


### Parallel Circuit with Isolations



Manifold shown with P isolation between 1 & 2 (PA), and T isolation between 2 & 3 (TB).

### Cavity & Isolation Combinations

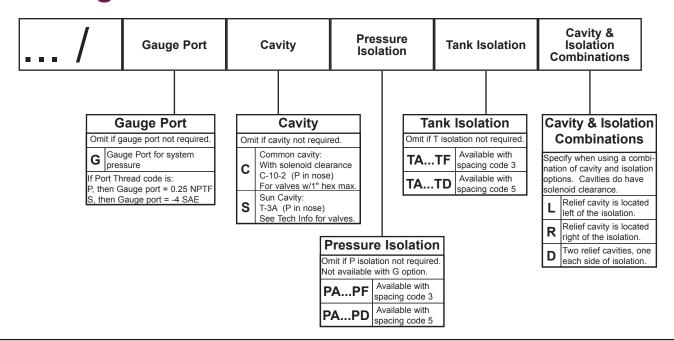


Cavity left of isolation Cavity right of isolation Option code D includes both cavities

#### NOTES:

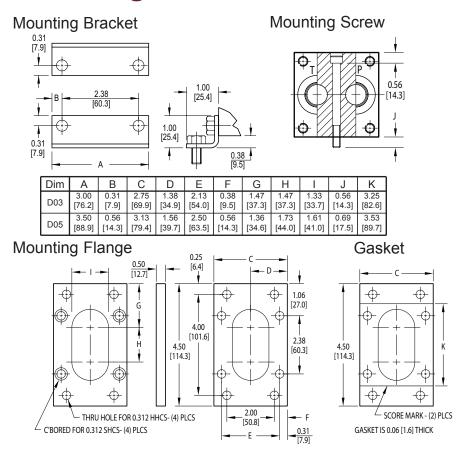
- 1) The GA port is not available on a (1) station manifold.
- 2) The GA port is not available when a pressure isolation is specified
- 3) Some cavity and isolation combinations are not possible. Consult factory to determine availablity.

# **Ordering Information**





## **Mounting Kits for FlexMount Manifolds**



Bill of Materi	al	S		
Mounting Bracket and Mounting Flange Kits	185-D03MKL	185-D03MKV	185-D05MKL	185-D05MKV
(2) zinc coated steel brackets	•		•	
(1) zinc coated steel end mounting plate		•		•
(8) 0.312-18 x 0.63 long hex washer head cap screws	•		•	
(1) 0.312-18 x 0.50 long socket head cap screw		•		
(3) 0.312-18 x 0.63 long socket head cap screws		•		
(4) 0.312-18 x 0.75 long socket head cap screws				•
(4) 0.312-18 x 1.00 long hex head cap screws		•		•
(4) 0.312 high collar lock washers		•		•
(1) Tank top gasket		•		•
Mounting Screw Kits	185-D03MKB2	185-D05MKB2	185-D05MKB3	
(2) 0.312-18 x 2.75 long socket head cap screws	•			
(2) 0.312-18 x 3.25 long socket head cap screws		•		
(3) 0.312-18 x 3.25 long socket head cap screws			•	

Specifications, descriptions, and dimensional data are subject to correction or change without notice or incurring obligation.

Download latest catalog page revisions at www.daman.com.

# **Ordering Information**

