

Extra-Duty Series Enhancements:

- Extended Housing Spherical Roller Bearings
- Heat-Treated Shaft Dual NPT Grease Zerks
- O-Ring Input Seal Double-Primary Lip Output Seal

Features

- SAE B 2-bolt or 4-bolt mounting
- Heavy Duty Spherical Roller Bearings
- May be either Face-mounted or Foot-mounted
- Provides a sturdy mounting base for the motor or pump
- Supports heavy radial and axial loads protecting the hydraulic motor or pump
- Reduces downtime and maintenance costs
- Protects pump or motor shaft seal from harmful contaminants

Input Standard	SAE B 2-bolt or SAE B 4-bolt mount	
Input Pilot Diameter	4.000"	
Input Pilot Depth	0.500"	
Input Pilot Sealing Method	O-ring	
Input Bore Diameter and Depth	13 tooth 16/32 Spline - bore depth is 2.43 inches 15 tooth 16/32 Spline - bore depth is 2.43 inches	
Output Shaft Diameter	1-1/2"	
Output Shaft Keyway	3/8" x 3/16" keyway	
Output Shaft Keyway Length	2.81"	
Output Shaft Length	3.50"	
Output Shaft Seal Type	Double Primary Lip Seal With Garter Springs	
Output Pilot Diameter	4.000"	
Output Pilot Height	0.375"	
Shaft Material	8620 steel - Heat-treated	
Bearing Type	Spherical Roller Bearing	
Standard Lubrication Method	Grease	
Optional Lubrication Methods	Please Consult Factory	
Grease Fittings	(2) Standard Zerk Fitting	
Grease Capacity	Minimum 3.5 oz. (1.75 oz. per grease fitting) Maximum 7.0 oz. (3.5 oz. per grease fitting)	
Grease Type (recommended for typical applications)	NLGI #2	
Recommended Grease Base	Lithium	
Standard Mounting Orientation	Shaft Horizontal - Consult Factory for other Mounting Orientations	
Maximum Speed Without Modification	3500 RPM	
Housing Material	Cast Iron	
Housing Feet - Threaded Holes	(4) 7/16"-14 UNC x 0.75" deep	
Housing Grease Ports	(2) 1/4-18 NPT	
Unit Weight	40 lbs	

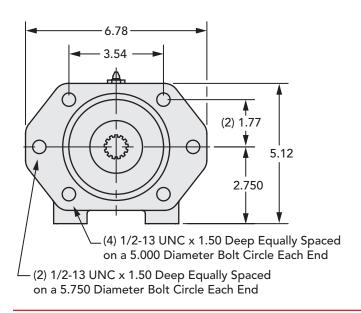




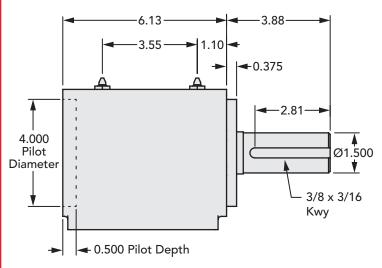




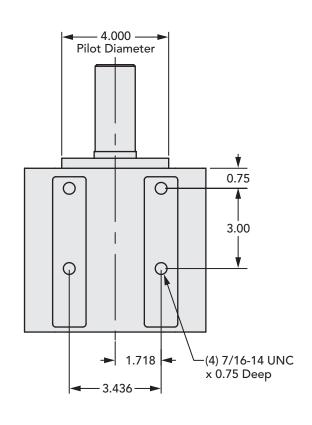
Input End View



Side View



Bottom View



How to Order

Standard 650 Series Models				
Part Number Output Shaft - Keyway Input Bore - Keyway				
650-13S	1-1/2" - 3/8 x 3/16	13 Tooth 16/32 Spline		
650-15S	1-1/2" - 3/8 x 3/16	15 Tooth 16/32 Spline		



Overhung Load Adaptor (OHLA)

Standard Units • Grease Lubricated • Horizontal Mounting

OHLA Lubrication and Operation Guide

This Lubrication and Operation Guide applies to standard, grease lubricated OHLA units only. Special OHLAs or unique operating conditions should be discussed directly with the factory.

GREASE CAPACITY

Grease Capacity for Standard OHLAs (Horizontal Mounting*)					
OHLA Series	SAE Mount	MIN. (oz)	MAX. (oz)		
200	Α	0.5	1.0		
300	А	0.7	1.4		
350**	A (2-bolt + Magneto)	0.6**	1.1**		
400	-	0.4	1.0		
500	A (Magneto)	2.0	4.0		
600	В	2.2	4.4		
650**	В	1.75**	3.5**		
800	С	2.8	5.6		
900	С	4.3	8.6		
950**	С	3.4**	6.8**		
1100**	D	10**	15**		
1250	Е	11	22		
1500	F	11	22		

- ** PER GREASE FITTING (2 fittings on 350/650/950/1100 OHLAs)
- Above listed fill amounts are for empty units. Under-lubricating or exceeding the maximum grease capacity can result in overheating of the bearing and reduced operating life.
- It is recommended to apply grease to the OHLA input bore connection to reduce wear and maximize life.

GREASE TYPE

Grease Type for Standard OHLAs (Horizontal Mounting*)			
Indoor	Lithium Base NLGI #1 or NLGI #2		
Outdoor	Lithium Base NLGI #1 or NLGI #2 (Synthetic recommended)		
Severe/Food Grade	Consult Zero-Max to determine if special grease is needed		

- Standard OHLA units are designed and configured for grease lubrication (0-7 PSI) and operation between -40°F to 212°F (-40°C to 100°C).
- Make sure grease used meets temperature requirements of the application.
- Contact the factory to discuss critical considerations and options if other lubrication methods are being considered or for conditions outside of these pressure/temperature ranges.



RPM RATING

RPM I	RPM Rating for Standard OHLAs (Horizontal Mounting*)					
OHLA Series	SAE Mount	Bolt Type	RPM Rating (without modification)			
200	А	2	3800			
300	А	2	3100			
350	A (2-bolt + Magneto)	2/4/6	3300			
400	-	4	3800			
500	A (Magneto)	2/4	2300			
600	В	2/4	2300			
650	В	2/4	3500			
800	С	2/4	2300			
900	С	2/4	1900			
950	С	2/4	2500			
1100	D	2/4	2500			
1250	Е	4	1500			
1500	F	4	1500			

- Above listed RPM values are guidelines for standard units that are properly grease lubricated and running under typical conditions.
- Many factors can influence the maximum RPM in a specific application. Contact factory with specifics on your application or as speeds approach the maximum values listed here.

*VERTICAL OHLA APPLICATIONS

- Standard OHLAs are configured for horizontal mounting (shaft parallel with the ground). For applications where the OHLA shaft will be vertical, or on an incline, please contact Zero-Max to discuss the ideal configuration of a unit (bearings, seals, shafts, etc.) for your application.
- Configuration and ratings of most OHLAs change when the mounting orientation is altered.

OHLA RATINGS/LIFE EXPECTANCY

- The estimated life for an OHLA is typically measured in bearing hours (L10h) and depends on many factors such as Horsepower (HP), Speed (RPM), Loading, Bearings, Lubrication, Environment, and more.
- It is recommended to contact Zero-Max with your application specifications so an accurate L10_h bearing life can be calculated. Zero-Max Engineering can offer customization options to improve OHLA life expectancy in many applications if a standard unit will not suffice.