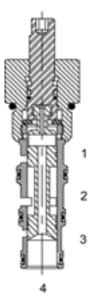
DG-M4B MANUAL ROTARY SPOOL VALVE, 4 WAY 2 POSITION, CLOSED CENTER



DESCRIPTION

10 size, 7/8-14 thread, "Delta" series, 4 way 2 position, manual rotary spool valve, closed center.

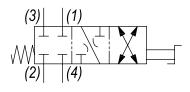
OPERATION

The DG-M4B when rotated fully to clockwise position, this valve blocks flow at all ports. When rotated fully to counterclockwise position, the cartridge directs flow between (2) and (1), as well as (3) and (4).

FEATURES

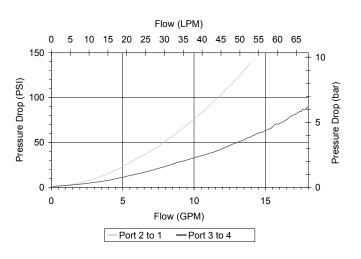
- Hardened parts for long life.
- Industry common cavity.

HYDRAULIC SYMBOL



PERFORMANCE

Actual Test Data (Cartridge Only)



1	1/
-(»)-
シ	
	5

May be used as metering product. Valve has approximately 3.5 turns adjustment from extreme clockwise fully to counterclockwise positions. See chart for pressure drop.

VALVE SPECIFICATIONS Nominal Flow 15 GPM (57 LPM) Rated Operating Pressure 3000 PSI (207 bar) Typical Internal Leakage (150 SSU) 5 cu in/min (82 ml/min) per path 36 to 3000 SSU (3 to 647 cSt) Viscosity Range Filtration ISO 18/16/13 -40° to 250°F (-40° to 120°C) Media Operating Temp. Range Weight .33 lbs (.15 kg) **Operating Fluid Media** General Purpose Hydraulic Fluid Cartridge Torque Requirements 30 ft-lbs (40.6 Nm) Cavity DELTA 4W Cavity Form Tool (Finishing) 40500002 Seal Kit 21191214

WARNING: the specifications/application data shown in our catalogs and data sheets are intended only as a general guide for the product described (herein). Any specific application should not be undertaken without independent study, evaluation, and testing for suitability.



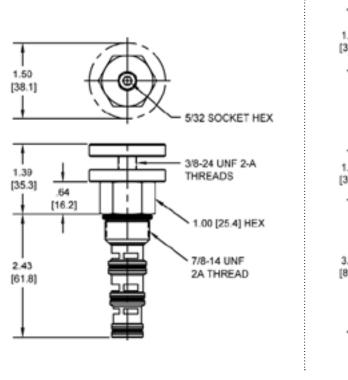
4484 Boeing Drive Rockford, IL 61109 • USA • Phone +1 (815) 397-6628 • Fax +1 (815) 397-2526 mail: delta@delta-power.com • **www.delta-power.com**

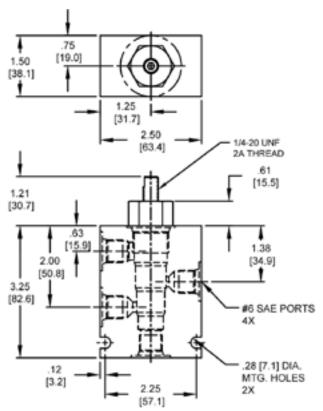
TECNORD

Via Malavolti, 36 • 41122 Modena • ITALY • Phone +39 (059) 254895 • Fax +39 (059) 253512 mail: tecnord@tecnord.com • **www.tecnord.com** W 40/2018

MECHANICAL DIRECTIONAL CONTROLS

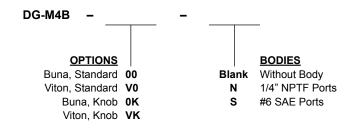
DIMENSIONS





Body Weight: .99 lbs (.45 kg)

ORDERING INFORMATION



WARNING: the specifications/application data shown in our catalogs and data sheets are intended only as a general guide for the product described (herein). Any specific application should not be undertaken without independent study, evaluation, and testing for suitability.



W 40 / 2018

4484 Boeing Drive Rockford, IL 61109 • USA • Phone +1 (815) 397-6628 • Fax +1 (815) 397-2526 mail: delta@delta-power.com • www.delta-power.com

TECNORD

Via Malavolti, 36 • 41122 Modena • ITALY • Phone +39 (059) 254895 • Fax +39 (059) 253512 mail: tecnord@tecnord.com • www.tecnord.com