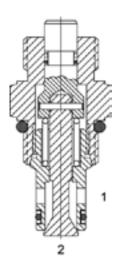
# PB-MCI MANUAL POPPET VALVE, 2 WAY NORMALLY CLOSED, PUSH TYPE



# **DESCRIPTION**

8 size, 3/4-16 thread, "Power" series, manual poppet, 2 way normally closed, push type valve.

#### **OPERATION**

The PB-MCI blocks flow from (2) to (1) until sufficient force is applied to button to overcome spring bias and load force.

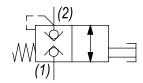
Actuation Force Required		
No Pressure	7 lbs	
Side Pressure	7 + (P1 x .009)	
Nose Pressure	7 + (P1 x .076)	

Note: (Ø .437) cavity predrill depth must be 1.312 minimum from spotface.

### **FEATURES**

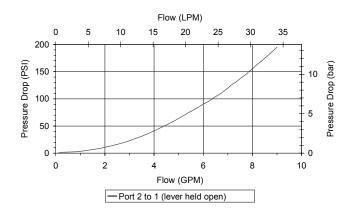
- · Hardened parts for long life.
- · Industry common cavity.

## **HYDRAULIC SYMBOL**



## **PERFORMANCE**

Actual Test Data (Cartridge Only)

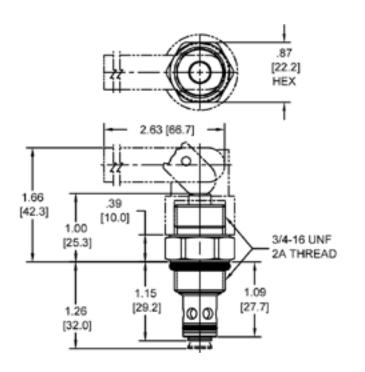


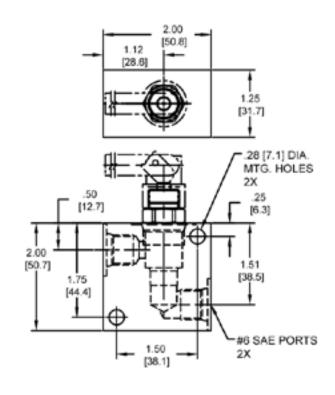
VALVE SPECIFICATIONS	
Nominal Flow	8 GPM (30 LPM)
Rated Operating Pressure	3500 PSI (241 bar)
Typical Internal Leakage (150 SSU)	Consult Factory
Viscosity Range	36 to 3000 SSU (3 to 647 cSt)
Filtration	ISO 18/16/13
Media Operating Temp. Range	-40° to 250°F (-40° to 120°C)
Weight	.26 lbs (.12 kg)
Operating Fluid Media	General Purpose Hydraulic Fluid
Cartridge Torque Requirements	25 ft-lbs (34 Nm)
Cavity	POWER 2W
Cavity Form Tool (Finishing)	40500005
Seal Kit	21191102

WARNING: the specifications/application data shown in our catalogs and data sheets are intended only as a general guide for the product described (herein). Any specific application should not be undertaken without independent study, evaluation, and testing for suitability.



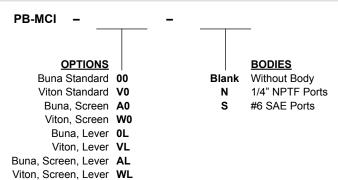
### **DIMENSIONS**





Body Weight: .39 lbs (.18 kg)

## **ORDERING INFORMATION**



Note: use screen only if flow direction is from (1) to (2).

WARNING: the specifications/application data shown in our catalogs and data sheets are intended only as a general guide for the product described (herein). Any specific application should not be undertaken without independent study, evaluation, and testing for suitability.

