STANDARD "P" TYPE COILS

DESCRIPTION

Standard coil data P-Type coil 1/2" I.D.

FEATURES

One piece water resistant encapsulated design.

Numerous terminals and voltages.

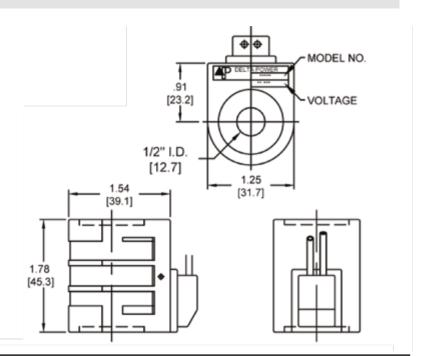
Coil interchangeability with Delta Series and Super Series valves.

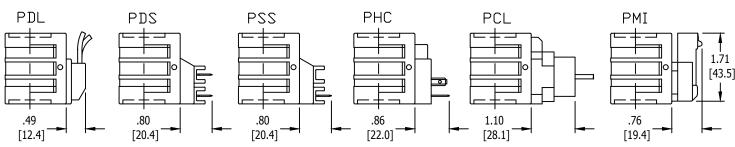
Heavy gauge color coded lead wire.

Reversible coil (can be installed on cartridges in both directions with equal efficiency).

Note:

- 1. For coil selection in extreme conditions, please look at our "I" coil line of environmental coils.
- 2. For PB-S2I, HB-S2C & HB-S2D use nut 36202090.

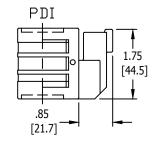




ORDERING INFORMATION



BASIC MODEL NO.	TERMINATION	VOLTAGE				
	(ALL COILS DC VOLTAGE EXCEPT AS NOTED)					
	DL Double Lead					
	DT Deutsch on Leads DT04-2P, mates w/DT06-2S					
	DI Deutsch - Integral DT04-2P, mates w/DT06-2S					
	ML Metri-Pack 150 Series on Leads (12162000), mates w/12052641	36 36VDC				
	MI Metri-Pack 150.2 Series - Integral (12066016), mates w/12162193					
P-Type One Piece	PL Packard on Leads (12015792), mates w/12010973	25 24VAC				
Encapsulated Coil	WL Weather-Pack on Leads (12010973), mates w/12015792	11 110VAC				
	AL Amp Superseal 1.5 on Leads (282104.1), mates w/Amp 282080.1 & Metri-pack 12052641	13 125VAC				
	SS Single Spade	22 220VAC				
	DS Double Spade	23 250VAC				
	HC DIN 43650 (Hirschman) - (AC/DC)	44 440VAC				
	CL Conduit Lead - (AC ONLY)					
	19 WATT STD. COIL					



LEAD WIRE CONNECTORS









WARNING: the specifications/application data shown in our catalogs and data sheets are intended only as a general guide for the product described (herein). Any specific application should not be undertaken without independent study, evaluation, and testing for suitability.



mail: delta@delta-power.com • www.delta-power.com

4484 Boeing Drive Rockford, IL 61109 • USA • Phone +1 (815) 397-6628 • Fax +1 (815) 397-2526

STANDARD "P" TYPE COILS

COIL MODEL NUMBERS:

Termination	PDL	PSL	PDS	PSS	PHC	PCL		
Description	Double Lead	Single Lead	Double Spade	Single Spade	Hirschmann Connector	Double Lead Conduit	Lead Wire Color	AC Voltage Range
Voltage Amp	6VDC 3.5						ORANGE	
Voltage Amp	12VDC 1.6	12VDC 1.6	12VDC 1.6	12VDC 1.6	12VDC 1.6		YELLOW	
Voltage Amp	24VDC .78		24VDC .78	24VDC .78	24VDC .78		BLUE	
Voltage Amp	36VDC .57				36VDC .57		GREEN	
Voltage Amp	48VDC .40		48VDC .40				BROWN	
Voltage Amp			24VAC .92		24VAC .92	24VAC .92	BLUE/ BLACK	
Voltage Amp					110VAC * .19	110VAC * .19	RED/ WHITE	* 100VAC 115VAC
Voltage Amp					125VAC * .17	125VAC * .17	RED	* 115VAC 130VAC
Voltage Amp					220VAC * .10	220VAC * .10	BLACK/ WHITE	* 200VAC 230VAC
Voltage Amp					250VAC * .08	250VAC * .08	VIOLET/ WHITE	* 225VAC 260VAC
Voltage Amp					440VAC * .05	440VAC * .05	VIOLET	* 400VAC * 460VAC

SPECIFICATIONS

WATTAGE: 19 watts nominal.

DUTY RATING: continuous duty ±10% rated voltage at 120°F (49°C) ambient. MINIMUM CURRENT FOR ACTUATION: 80% of rated current at room temperature.

MAGNET WIRE CLASS: N for all voltages.

TEMPERATURE RANGE: -40°F (-40°C) to 392°F (200°C)

LEAD WIRES: 18 gauge, 24" long, 600 Volt rating, with strain relief.

ENCAPSULATING MATERIAL: glass filled polyester, resistant to moisture, caustic solutions, fungus and vibration.

Temperature range is -40°F (-40°C) to 392°F (200°C).

COLOR IDENTIFICATION: black

NOTE: Delta Power A.C. Coils incorporate integrally molded full wave rectifiers which are rated for reverse voltage peaks of 1000 volts maximum.

A.C. Coils are rated 50/60 HZ.

* Optimum operating voltage noted.

Conduit connectors on A.C. coils have a maximum torque spec of 3 Ft. Lbs.

Arc Suppression Diode Available

WARNING: the specifications/application data shown in our catalogs and data sheets are intended only as a general guide for the product described (herein). Any specific application should not be undertaken without independent study, evaluation, and testing for suitability.

