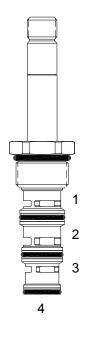
# DG-S4C DIRECT ACTING SPOOL, 4 WAY 2 POSITION, TANDEM CENTER



## **DESCRIPTION**

10 size, 7/8 -14 thread, "Delta" series, solenoid operated, 4 way 2 position, tandem center spool valve.

#### **OPERATION**

When de-energized the DG-S4C allows flow between (2) and (4), and blocks flow at ports (1) and (3). When energized the valve allows flow from (2) to (3) and (1) to (4).

**OPERATION OF MANUAL OVERRIDE OPTION:** to override, pull knob out. On the detented version, after pulling knob out twist 180 degrees and release. The valve will remain in that position.

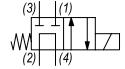
## **FEATURES**

- · Hardened parts for long life.
- Efficient wet-armature construction.
- Cartridges are voltage interchangeable.
- Manual override option.
- Industry common cavity.
- · Unitized, molded coil design.
- · Continuous duty rated solenoid.
- Optional coil voltages and terminations.
- · Optional "I" Coil: Weatherproof, Thermal Shock, Immersion Safe.

## **HYDRAULIC SYMBOL**

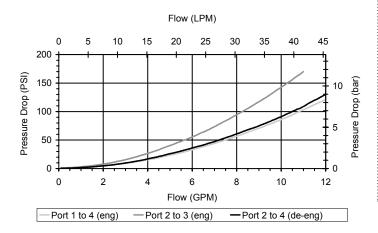


For higher pressures see HG-S4C. Operational shift limit, 8 GPM (30 LPM). For shift performance consult chart.



## **PERFORMANCE**

Actual Test Data (Cartridge Only)



4484 Boeing Drive Rockford, IL 61109 • USA • Phone +1 (815) 397-6628 • Fax +1 (815) 397-2526

VALVE SPECIFICATIONS	
Nominal Flow	8 GPM (30 LPM)
Rated Operating Pressure	3000 PSI (207 bar)
Typical Internal Leakage (150 SSU)	5 cu in/min (82 ml/min) per path
Viscosity Range	36 to 3000 SSU (3 to 647 cSt)
Filtration	ISO 18/16/13
Media Operating Temp. Range	-40° to 250°F (-40° to 120°C)
Weight	.31 lbs (.14 kg)
Operating Fluid Media	General Purpose Hydraulic Fluid
Cartridge Torque Requirements	30 ft-lbs (40.6 Nm)
Coil Nut Torque Requirements	4-6 ft-lbs (5.4-8.1 Nm)
Cavity	DELTA 4W
Cavity Tools Kit	
(form tool, reamer, tap)	40500002
Seal Kit	21191214

WARNING: the specifications/application data shown in our catalogs and data sheets are intended only as a general guide for the product described (herein). Any specific application should not be undertaken without independent study, evaluation, and testing for suitability.



mail: delta@delta-power.com • www.delta-power.com

2.25 [57.2]

2.50 [63.5] #6 SAE PORTS

BODY WEIGHT: .99 lbs (.45 kg)

#### **DIMENSIONS** 1.50 [20.6] 1.56 1.56 [38.1] [39.6] [39.6] .75 [19.1] SEE COIL DATA FOR 1.25 HEX NUT 1.83 **TERMINATIONS** [46.6] MANUAL OVERRIDE 7/16-20 UNF-2A 2.27 [57.8] STANDARD THREAD [15.9] 3.35 [85.1] [58.8] 1.38 2 00 [50.8] 1.00 [25.4] HEX 2.88 [73.0] 22 3.25 7/8-14 UNF-2A [5.6] [82.6] 2.44 [61.9] .28 [7.1] DIA. MTG. SLOTS 2X [3.2]

**ORDERING INFORMATION** Approximate Coil Weight: .74 lbs (.33 kg) DG-S4C **OPTIONS BODIES** Buna Standard 00 Blank Without Body 1/4 NPTF Ports Viton Standard V0 N Buna, Override, Detent **0M** s #6 SAE Ports Viton, Override, Detent VM Buna, Override, Non-detent R1 Viton, Override, Non-detent V1 **VOLTAGE** 06 6 VDC 12 VDC 12 24 24 VDC 36 36 VDC 48 48 VDC 25 24 VAC 11 120 VAC 22 220 VAC 44 440 VAC **"D" COIL TERMINATION** (All DC Except as Noted) **IMMERSION PROOF "D" TYPE DL** Double Lead SS Single Spade ΙÀ "I" Coil AMP Superseal - Integral DT Deutsch on Leads DT04-2P **DS** Double Spade ID "I" Coil - Deutsch - Integral DT04-2P ML Metri-Pack on Leads HC DIN 43650 (Hirschmann) - (AC&DC) IJ "I" Coil AMP Jr. Timer - Integral PL Packard on Leads CL Conduit Lead - (AC Only) IM "I" Coil - Metri-Pack - Integral WL Weatherpack on Leads DI Deutsch - Integral DT04-2P

WARNING: the specifications/application data shown in our catalogs and data sheets are intended only as a general guide for the product described (herein). Any specific application should not be undertaken without independent study, evaluation, and testing for suitability.



