DG-S40 DIRECT ACTING SPOOL, 4 WAY 3 POSITION, OPEN CENTER

DESCRIPTION

10 size, 7/8-14 thread, "Delta" series, solenoid operated, 4 way 3 position, open center spool valve.

OPERATION

When de-energized the DG-S4O is open to all ports, all pressures are relieved. When outer coil (S1) is energized the valve allows flow from (2) to (1) and from (3) to (4). When inner coil (S2) is energized the valve allows flow from (2) to (3) and from (1) to (4).

OPERATION OF MANUAL OVERRIDE OPTION: Bidirectional Override - Spring biased in neutral center position, when pushed the valve shifts in the (S2) direction, when pulled the valve shifts in the (S1) direction.

Push Only Override - Spring biased in neutral center position, when pushed the valve shifts in the (S2) direction.

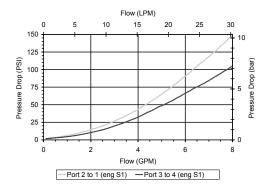
FEATURES

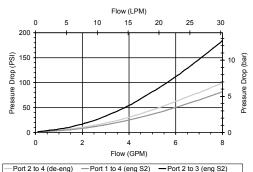
- · Hardened parts for long life.
- Efficient wet-armature construction.
- · Cartridges are voltage interchangeable.
- Manual override option.
- Industry common cavity.
- · Unitized, molded coil design.
- Continuous duty rated solenoid.
- Optional coil voltages and terminations.
- · Optional "I" Coil: Weatherproof, Thermal Shock, Immersion Safe.



PERFORMANCE

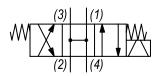
Actual Test Data (Cartridge Only)





4484 Boeing Drive Rockford, IL 61109 • USA • Phone +1 (815) 397-6628 • Fax +1 (815) 397-2526

HYDRAULIC SYMBOL



VALVE SPECIFICATIONS	
Nominal Flow	8 GPM (30 LPM)
Rated Operating Pressure	3000 PSI (207 bar)
Typical Internal Leakage (150 SSU)	5 cu in/min (82 ml/min) per path
Viscosity Range	36 to 3000 SSU (3 to 647 cSt)
Filtration	ISO 18/16/13
Media Operating Temp. Range	-40° to 250°F (-40° to 120°C)
Weight	.50 lbs (.23 kg)
Operating Fluid Media	General Purpose Hydraulic Fluid
Cartridge Torque Requirements	30 ft-lbs (40.6 Nm)
Coil Nut Torque Requirements	4-6 ft-lbs (5.4-8.1 Nm)
Cavity	DELTA 4W
Cavity Tools Kit	
(form tool, reamer, tap)	40500002
Seal Kit	21191214

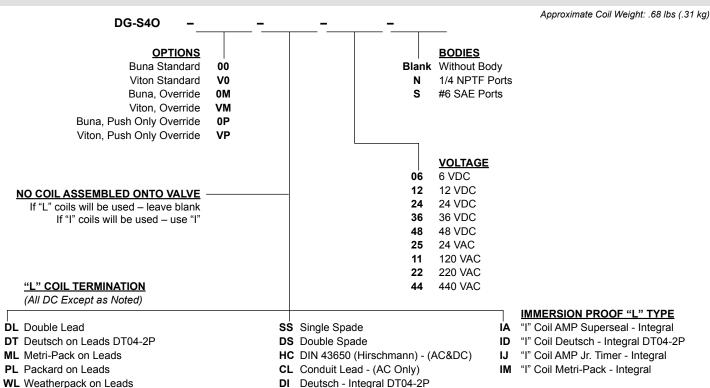
WARNING: the specifications/application data shown in our catalogs and data sheets are intended only as a general guide for the product described (herein). Any specific application should not be undertaken without independent study, evaluation, and testing for suitability.



mail: delta@delta-power.com • www.delta-power.com

DIMENSIONS 1 [63.5] 1.56 1.25 [31.8] F39.61 [19.0] .81 HEX NUT 1.50 [38.1] [20.6] T46.61 SEE COIL DATA FOR TREMINATIONS BI-DIRECTIONAL OVERRIDE PUSH ONLY OVERRIDE S1 STANDARD 4.77 [121.3] S2 5.82 [147.8] 5.95 [151.2] 4.85 [123.1] 2.00 [50.8] [34.9] 3.25 [82.6] [73.0] #6 SAE PORTS 7/8-14 UNF-2A THD. 2.44 [61.9] 1.00 [25.4] HEX .13 2.25 .28 [7.1] DIA. MTG. SLOTS 2X [57.2] BODY WEIGHT: .98 lbs (.45 kg)

ORDERING INFORMATION



WARNING: the specifications/application data shown in our catalogs and data sheets are intended only as a general guide for the product described (herein). Any specific application should not be undertaken without independent study, evaluation, and testing for suitability.



TECNORD