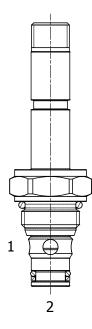
HB-S2B PILOT OPERATED, 2 WAY NORMALLY CLOSED WITH FREE REVERSED FLOW



DESCRIPTION

8 size, 3/4-16 thread, "Power" series, solenoid operated, 2 way normally closed, pilot operated poppet valve with reverse flow energized and de-energized.

OPERATION

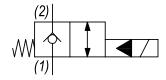
When de-energized the HB-S2B blocks flow from (1) to (2) and allows reverse flow from (2) to (1). When energized the valve allows flow from (1) to (2) and from (2) to (1).

MANUAL OVERRIDE OPTION: to override, turn the manual override screw counterclockwise. To release, turn the manual override screw counter-clockwise.

FEATURES

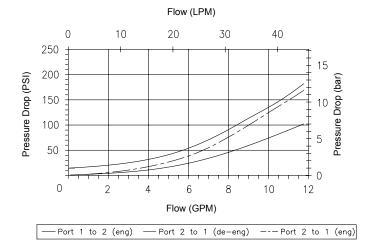
- Hardened parts for long life.
- Efficient wet-armature construction.
- · Cartridges are voltage interchangeable.
- Industry common cavity.
- · Unitized, molded coil design.
- · Continuous duty rated solenoid.
- Optional coil voltages and terminations.
- Optional "I" Coil: Weatherproof, Thermal Shock, Immersion Safe.
- Manual override option.

HYDRAULIC SYMBOL



PERFORMANCE

Actual Test Data (Cartridge Only)

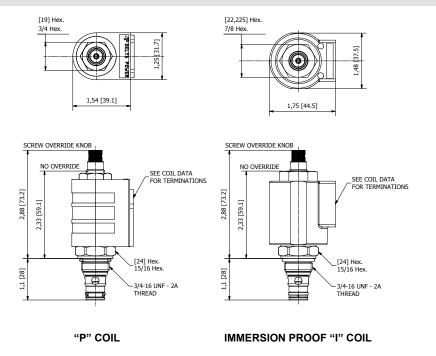


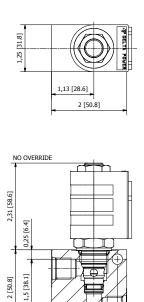
VALVE SPECIFICATIONS	
Nominal Flow	12 GPM (45 LPM)
Rated Operating Pressure	5000 PSI (345 bar)
Typical Internal Leakage	0-5 drops/min at 5000 PSI
(150 SSU)	(345 bar)
Viscosity Range	36 to 3000 SSU (3 to 647 cSt)
Filtration	ISO 18/16/13
Media Operating Temp. Range	-40° to 210°F (-40° to 100°C)
	BUNA seals
	-4° to 250°F (-20° to 120°C)
	VITON seals
Weight	.29 lbs (.13 kg)
Operating Fluid Media	General Purpose Hydraulic Fluid
Cartridge Torque Requirements	35 ft-lbs (47 Nm)
Coil Nut Torque Requirements	4-6 ft-lbs (5.4-8.1 Nm)
Cavity	POWER 2W
Cavity Tools Kit	40500005
Seal Kit	21191100

WARNING: the specifications/application data shown in our catalogs and data sheets are intended only as a general guide for the product described (herein). Any specific application should not be undertaken without independent study, evaluation, and testing for suitability.



DIMENSIONS





0,25 [6.4]

Ø0.28 [Ø7,1]

ORDERING INFORMATION

HB-S2B **OPTIONS BODIES** Buna Standard 00 Blank Without Body Viton Standard V0 Ν 1/4 NPTF Ports Buna, Override 0M s #6 SAE Ports Viton, Override VM Buna, Screen A0 **VOLTAGE** Viton, Screen W0 06 6 VDC Buna, Screen, Override **B4** 12 12 VDC Viton, Screen, Override **V4** 24 24 VDC 36 36 VDC Note: use screen only if flow 48 48 VDC direction is from (1) to (2) 25 24 VAC 120 VAC 11 22 220 VAC 440 VAC **"P" COIL TERMINATION**

Note: Aluminum Body Not durability rated for 5000 PSI (345 bar), consult factory for high pressure body options.

Approximate Coil Weight: .42 lbs (.19 kg)

IMMERSION PROOF "I" COIL TERMINATION

IA "I" Coil AMP Superseal - IntegralID "I" Coil Deutsch - Integral DT04-2PIJ "I" Coil AMP Jr. Timer - Integral

"I" Coil Metri-Pack - Integral

For Optional Coil Terminations See Coil Section

WARNING: the specifications/application data shown in our catalogs and data sheets are intended only as a general guide for the product described (herein). Any specific application should not be undertaken without independent study, evaluation, and testing for suitability.

CL Conduit Lead - (AC Only)

DI Deutsch - Integral DT04-2P

SS Single Spade

DS Double Spade

HC DIN 43650 (Hirschmann) - (AC&DC)



DL Double Lead

DT Deutsch on Leads DT04-2P

ML Metri-Pack on Leads

WL Weatherpack on Leads

PL Packard on Leads



IM