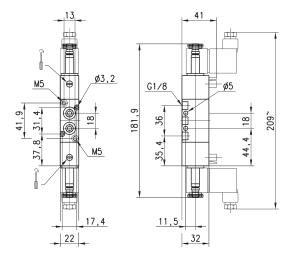


5/2-way solenoid valve, G1/8, bistable - Mod. 358...

These solenoid valves, which have electropneumatic actuation and spring return, are suitable for operating double-acting cylinders.







Mod.	Function	Flow rate (NI/min)	Operating pressure (bar)	Pilot pressure (bar)	Symbol
358-011-02	5/2	700	1,5 ÷ 10	-	EV23

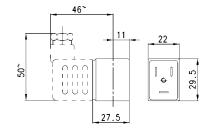
Solenoids for Mod. U70/ / U7*EX / G70 (EN 175301-803 Form B Industrial)

The U7* series of solenoid coils complies with both standards UL and CSA, and the marking we will apply on the solenoids is cURus (standards UL 429 and CSA 22.2 n. 139).

The U7* coil series is also available in an ATEX explosion rated version. Mod. U7*EX is marked II 3 GD Eex nA T4. NOTE: to order the ATEX version of hte U7* coil it is necessary to add the EX suffix at the end of the code.







Nominal dimensions: IP54 - DIN 40050 Protection class: IP65 (with connector Mod. 122-800) Insulation: Class H (180°C) Connections: Bipolar plus earth DIN 43650 (version B) Voltage tolerance: AC +10% - 15% DC ±10% Continuous operation: ED 100% Protection: U70 PET G70 Nylon

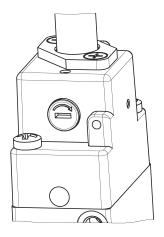
	Solenoid Voltages U70 (UL and CSA approved)	
Mod.	Mod.	

Mod.				
	24V	50/60 Hz	3,5VA	
U7H	12V	DC	3,1W	U77
U7K	110V	AC 50/60 Hz	4,3VA	
	125V	AC 50/60 Hz	5,5VA	

U77 24V DC 3,1W 48V 50/60 Hz 3,5VA

Dimensions in millimeters (mm)

MANUAL OVERRIDE



Example of solenoid valve with a bistable standard manual override.

IM = monostable (available on demand)

GENERAL DATA Construction spool - type Valve group 2x3/2 - 3/2 - 5/2 - 5/3-way CC CO CP Materials AL body, stainless steel spool, NBR seals **Ports** G1/8 - G1/4 Installation in any position Operating temperature 0 ÷ 60°C (with dry air at -20°C) Operating pressure see tables filtered air, without lubrication. If lubricated air is Fluid used, it is recommended to use ISOVG32 oil. Once

applied the lubrication should never be interrupted.

CODING EXAMPLE 3 3 015 02 **U7** 8 D **SERIES** 3 NUMBER OF WAYS - POSITIONS: 3 3 = 3/2 NC4 = 3/2 NO5 = 5/26 = 5/3 CC 7 = 5/3 CO 8 = 5/3 CP 9 = 1x3/2 NC + 1x3/2 NO PORTS: 8 8 = G1/84 = G1/4VERSION: D = standard D = double valve 2x3/2L = for manifold assembly (only for solenoid valves 3/2 with G1/8 ports) **ACTUATION:** 015 011 = double solenoid 015 = single solenoid, spring return 016 = single solenoid, pneumatic spring return E11 = double solenoid external servo-command E15 = single solenoid, external servo-command 033 = pneumatic pneumatic 035 = pneumatic spring SOLENOID INTERFACE: 22 02 = mech. sol. 22 x 22 **ENCAPSULATING MATERIAL / SOLENOID DIMENSIONS: U7** A8 = PPS / 30 x 30 G7 = PA / 22 x 22 G8 = PA / 30 x 30 (24 V DC only) G9 = PA / 22 x 58 H8 = PA 6 V0 / 30 x 30 U7 = PET / 22 x 22 SOLENOID VOLTAGE: 7 see the solenoids section from page 2.2.35.01 TYPE OF MANUAL OVERRIDE: = bistable, standard IL = bistable, lever type (available on demand)